



Bucket capacity:
 0.03 m<sup>3</sup>

Engine power:
 13.5 kW / 2,100 min<sup>-1</sup> (ISO 14396)

Operating weight:
 1,880 kg (Canopy)
 1,970 kg (Cab)

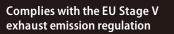
\$) \$)

**SK19** 

6

F. BERER, STREET STR

ii ii





### DO FULL-SIZED JOBS WITH A COMPACT MACHINE

Mini excavators are increasingly popular for work in confined spaces such as residential areas and buildings. But smallness alone doesn't satisfy users who also demand greater stability and first-rate operating performance. The KOBELCO SK19 mini excavator answers these needs with a high-output engine that provides plenty of power for tough, efficient operation. It also delivers excellent stability with superior weight distribution, a well-designed, comfortable cab equipped with an LCD interface, and easy maintenance. These features make the SK19 mini excavator ideal for those who want powerful, basic functions and durable reliability. When you need to do a full-sized job with a compact machine, the SK19 is your answer.

**SK19** 

AD KOBELCO

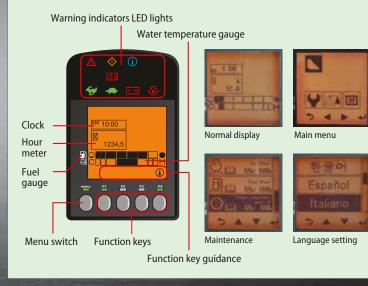
## FUNCTIONAL WORK ENVIRONMENT

Built for simplicity and operator comfort.





Front window providing great visibility



### LCD digital interface

The LCD digital interface is provided as standard. Perfectly integrated into the right-hand console, the screen provides excellent visibility even in bright sunlight or at night, giving ready access to information concerning operation and machine status.



**Excellent air circulation** The SK19 has a forced-air heater that keeps the cab comfortable conditions.

## EXPERIENCING A COMPETENT PERFORMANCE

The Yanmar EU Stage V-compliant engine achieves excellent digging and driving performance and low fuel consumption. In addition, a new hydraulic system has been adopted for improved operability. Lifting capacity has also been improved, making it possible to handle a variety of job sites. Standard auto kickdown travel motors improve travelling comfort.

**>>>** Engine output

Increased by 38% (Compared to SK18)



Lifting capacity
Improved by 24%
(Compared to SK18, reach 2.5 m, -0.5 m from ground level, over front)



>>> Arm crowding force (0.96 m short arm)





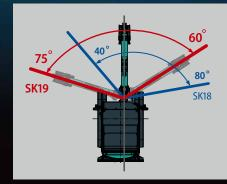
### **COMPACT, YET, BIG PERFORMANCE**



### 400 mm (470 mm)\*

#### Short tail swing

The compact tail swing improves operating efficiency in limited space.



Wide boom swing angle The boom swing angle has been 12% wider than that of SK18.





**Retractable crawlers** Crawlers can be easily extended and retracted by operating a simple lever.





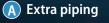
**Easy extended / retracted blade** Dozer blade with pin-type hinge can be easily extended and retracted.

## VERSATILITY

#### Various optional piping

A wide range of optional piping is available for a variety of tasks.





- **B** N&B piping
- Clamshell piping

Clamshell bucket piping can be easily connected.



Hydraulic oil flow adjustment The flow rate can be set arbitrarily by the operator.

#### **Dozer lever**

SK19

The shape and angle of the dozer lever have been improved to make it easier to grip, and the first and second speed switches have been moved to the dozer lever to improve manoeuvrability when dozing.

### **RELIABLE CONSTRUCTION**

The boom, arm and swing bracket all have large cross-section segments for added attachment strength.

#### (1) Cylinder rod guards

The spring steel cylinder rod guards are standard for the bucket and arm cylinders. The use of spring steel not only protects the cylinder rods, but gives resiliency to the guards themselves.

#### 2 Dozer cylinder guard

Dozer cylinder rod guard protects dozer cylinder from damage.

#### **3** Boom cylinder upper position

The boom cylinder is mounted on the top of the boom to avoid interference of the cylinder with the attachment or other obstacles such as dirt.

#### **4** Hydraulic hoses routed inside the boom

The hoses are passed through the boom to avoid contact with trees and structures during operation.

# **SAFETY & VISIBILTY**

**(1)** Cabin and canopy meet ROPS, TOPS and FOPS safety standards.





**LED front lights** (optional), **rain visor** (optional), and **rear view mirrors** (left & right)



 3 LED rear light (optional), LED pluggable orange beacon (optional)
 4 LED boom light



Triangle window The triangle window in the lower right corner provides a wider view.

### MAINTENANCE

Easy access to engine compartment





**Engine oil filter** 



**Fuel filter** 

Easy access to component inside the cab

Air cleaner



## **OTHER EQUIPMENT**



Cab light (interior)



Radio with USB key (optional for cab)



Heater switch



**USB** ports



12V power supply



Cup holder



Right side slide-open window



Wrist rests Wrist rests on the each control lever box ensure fatigue-free operation.




Hammer for emergency exit



Additional tie down points (optional)



Additional counterweight (optional)

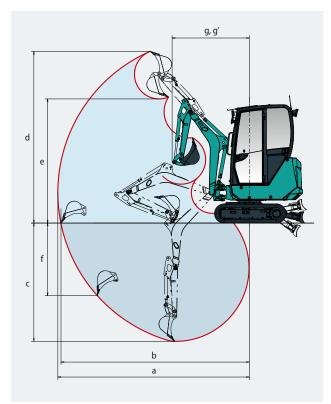


Front polycarbonate operator protection shield for canopy (optional)

### Specifications

Model		SK19
Туре		SK19
PERFORMANCE		
Shoe type		Rubber
Bucket capacity	m³	0.03
Travel speed (high/low)	km/h	4.4/2.4
Swing speed	min <sup>-1</sup>	10.0
Gradeability	degree	30
Traction force	kN	12.9
Bucket digging force	kN	16.7
Arm crowding force (0.96 m short arm)	kN	11.4
Arm crowding force (1.25 m long arm)	kN	9.3

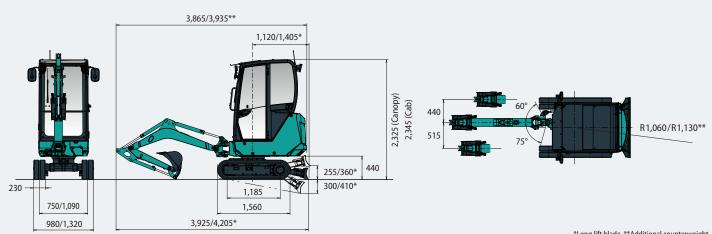
		Unit: m
WORKING RANGES	0.96 m Short arm	1.25 m Long arm
a- Max. digging reach	3.91	4.19
b- Max. digging reach at ground level	3.86	4.14
c- Max. digging depth (blade lifted)	2.47	2.76
d- Max. digging height	3.50	3.71
e- Max. dumping clearance	2.57	2.78
f- Max. vertical wall digging depth	1.47	1.66
g- Min. swing radius at boom straight	1.51	1.55
g'- Min. swing radius at boom swing	0.85	0.88



WEIGHT*										
Operating weight	Cab	kg	1,970							
Operating weight	Canopy	kg	1,880							
Cround processo	Cab	kPa	33							
Ground pressure	Canopy	kPa	32							
*Includes a 75 kg operator, a	35 kg bucket and a 20	) kg mechanical qu	ick hitch.							

ENGINE						
Model			YANMAR 3TNV76-QBVA			
Туре			Water cooled			
Power output	(ISO9249)	kW/min <sup>-1</sup>	13.1/2,100			
Foweroutput	(ISO14396)	kW/min <sup>-1</sup>	13.5/2,100			
Max. torque	(ISO9249)	N•kW/min <sup>-1</sup>	63.4-69.2/1,600±150			
Displacement		L	1.116			
Fuel tank		L	27			
HYDRAULIC SYSTE	N					
Pump			Two variable displacement pumps + two gear pumps			
Max. discharge flow	,	L/min	2 x 17.8, 1 x 16.8, 1 x 9.4			
Relief valve setting		MPa	22.0			
Hydraulic oil tank (s	ystem)	L	19.5 (34.3)			
DOZER BLADE						
Width x height		mm	980/1,320** x 235			
Working ranges (he	ight/depth)	mm	255/300			
**Extended						
NOISE LEVELS						
LwA (external)		dB(A)	91			
LpA (operator)		dB(A)	79			

#### GENERAL DIMENSIONS (0.96 m short arm)

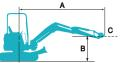


\*Long lift blade \*\*Additional counterweight

Unit: mm

### Lift capacities





SK19	CAB	Ar	m: 0.96	m Sha	n Shoe: 230 mm Counterweight: Standard						
		2.0	) m	2.5 m		3.0	) m	At Max. Reach			
в		ł	₫-	ł	₫-	ł	₫-	ł	₫-	Radius	
2.5 m	kg							*355	*340	2.45 m	
2.0 m	kg			*320	*320			*350	*350	2.94 m	
1.5 m	kg	*320	*320	*340	*340	*330	*330	*320	*320	3.15 m	
1.0 m	kg	*560	*560	*405	*405	*325	*325	*305	*305	3.34 m	
0.5 m	kg	*580	*600	*420	*455	*355	*360	*290	*305	3.39 m	
G.L.	kg	*605	*605	*465	*465	*355	*355	*290	*290	3.33 m	
-0.5 m	kg	*555	*555	*410	*410	*315	*315	*265	*265	3.19 m	
-1.0 m	kg	*485	*485	*345	*345			*265	*265	2.94 m	
-1.5 m	kg	*380	*380					*260	*260	2.48 m	

SK19	CAB	Ar	m: 1.25	m Sho	n Shoe: 230 mm Counterweight: Standard						
		2.0	) m	2.	5 m	3.0	) m	At Max. Reach			
в		L	₫-	ł	₫-	L	₫-	L	₫-	Radius	
3.0 m	kg							*265	*265	2.38 m	
2.5 m	kg					*205	*205	*290	*290	2.95 m	
2.0 m	kg					*265	*265	*290	*290	3.28 m	
1.5 m	kg					*285	*285	*285	*285	3.74 m	
1.0 m	kg	*395	*395	*360	*360	*320	*320	*280	*280	3.64 m	
0.5 m	kg	*615	*615	*440	*440	*365	*365	*280	*280	3.67 m	
G.L.	kg	500	*650	*460	*490	*360	*375	*265	*255	3.67 m	
-0.5 m	kg	505	*650	*440	*480	*345	*355	*250	*245	3.58 m	
-1.0 m	kg	*575	*575	*420	*420	*300	*300	*245	*245	3.26 m	
-1.5 m	kg	*460	*460	*320	*320			*235	*235	2.82 m	

SK19 C	ANOP	Y Ai	m: 0.96	m Sho	oe: 230 n	nm Co	unterwe	ight: Sta	andard	
	A		) m	2.	5 m	3.0	) m	At	Max. Re	ach
в		Ļ	₫-	ł	₫-	ł	₫-	ł	₫	Radius
2.5 m	kg							*355	*340	2.45 m
2.0 m	kg			*320	*320			*350	*350	2.94 m
1.5 m	kg	*320	*320	*340	*340	*330	*330	*320	*320	3.15 m
1.0 m	kg	*560	*560	*405	*405	*325	*325	260	*305	3.34 m
0.5 m	kg	500	*600	380	*455	300	*360	250	*305	3.39 m
G.L.	kg	515	*605	390	*465	290	*355	*290	*290	3.33 m
-0.5 m	kg	*555	*555	*410	*410	*315	*315	*265	*265	3.19 m
-1.0 m	kg	*485	*485	*345	*345			*265	*265	2.94 m
-1.5 m	kg	*380	*380					*260	*260	2.48 m

SK19 C	ANOP	Y Ai	rm: 1.25	m Sho	oe: 230 n	nm Co	unterwe	ight: Sta	andard	
		2.0	) m	2.	5 m	3.(	) m	At	Max. Re	ach
В		ł	₫-	ł	₫-	ł	₫-	ł	₫-	Radius
3.0 m	kg							*265	*265	2.38 m
2.5 m	kg					*205	*205	*290	*290	2.95 m
2.0 m	kg					*265	*265	*290	*290	3.28 m
1.5 m	kg			*280	*280	*290	*290	*280	*280	3.61 m
1.0 m	kg	*395	*390	*345	*350	*320	*325	225	*280	3.61 m
0.5 m	kg	*590	*590	*435	*450	*345	*355	220	*265	3.64 m
G.L.	kg	475	*620	370	*455	290	*355	*255	*260	3.61 m
-0.5 m	kg	490	*595	355	*430	285	*345	*255	*250	3.54 m
-1.0 m	kg	*525	*525	*405	*405	*290	*290	*240	*240	3.27 m
-1.5 m	kg	*460	*460	*320	*320			*235	*235	2.82 m

#### Notes:

1. Do not attempt to lift or hold any load that is greater than these lift capacities at their specified lift point radius and heights. Weight of all accessories must be deducted from the above lift capacities.

2. Lift capacities are based on machine standing on level, firm, and uniform ground. User must make allowance for job conditions such as soft or uneven ground, out of level conditions, side loads, sudden stopping of loads, hazardous conditions, experience of personnel, etc.

- 3. Arm top defined as lift point.
- 4. The above lift capacities are in compliance with ISO 10567. They do not exceed 87% of hydraulic lift

A		
	c	
	в	(

Rating over front Rating over side A: Reach from swing centreline to arm top B: Arm top height above/below ground C: Lift point

Bucket: Without Dozer: Blade up Relief valve setting: 22.0 MPa

SK19	CAB	A	rm: 0.96	m Sho	n Shoe: 230 mm Counterweight: +50 Kg						
		2.0	) m	2.	5 m	3.0 m		At Max. Reach			
в		ł	₫-	ł	₫—	ł	₫-	ł	₫-	Radius	
2.5 m	kg							*355	*340	2.45 m	
2.0 m	kg			*320	*320			*350	*350	2.94 m	
1.5 m	kg	*320	*320	*340	*340	*330	*330	*320	*320	3.15 m	
1.0 m	kg	*560	*560	*405	*405	*325	*325	*305	*305	3.34 m	
0.5 m	kg	*580	*600	*420	*455	*355	*360	*290	*305	3.39 m	
G.L.	kg	*605	*605	*465	*465	*355	*355	*290	*290	3.33 m	
-0.5 m	kg	*555	*555	*410	*410	*315	*315	*265	*265	3.19 m	
-1.0 m	kg	*485	*485	*345	*345			*265	*265	2.94 m	
-1.5 m	kg	*380	*380					*260	*260	2.48 m	

SK19	O CAB	A	Arm: 1.25 m Shoe: 230 mm Counterweight: +50 Kg								
$\searrow$	A		) m	2.	5 m	3.0 m		At Max. Reach			
в		ł	₫-	ł	₫-	ł	₫-	ł	₫-	Radius	
3.0 m	kg							*265	*265	2.38 m	
2.5 m	kg					*205	*205	*290	*290	2.95 m	
2.0 m	kg					*265	*265	*290	*290	3.28 m	
1.5 m	kg					*285	*285	*285	*285	3.74 m	
1.0 m	kg	*395	*395	*360	*360	*320	*320	*280	*280	3.64 m	
0.5 m	kg	*615	*615	*440	*440	*365	*365	*280	*280	3.67 m	
G.L.	kg	*630	*650	*460	*490	*360	*375	*265	*255	3.67 m	
-0.5 m	kg	*610	*650	*440	*480	*345	*355	*250	*245	3.58 m	
-1.0 m	kg	*575	*575	*420	*420	*300	*300	*245	*245	3.26 m	
-1.5 m	kg	*460	*460	*320	*320			*235	*235	2.82 m	

SK19 C	ANOP	Y A	Arm: 0.96 m Shoe: 230 mm Counterweight: +50 Kg							
	A		) m	2.	5 m	3.(	) m	At Max. Reach		
В		ł	₫	ł	₫	ł	₫	ł	₫-	Radius
2.5 m	kg							*355	*340	2.45 m
2.0 m	kg			*320	*320			*350	*350	2.94 m
1.5 m	kg	*320	*320	*340	*340	*330	*330	*320	*320	3.15 m
1.0 m	kg	*560	*560	*405	*405	*325	*325	280	*305	3.34 m
0.5 m	kg	550	*600	415	*455	330	*360	275	*305	3.39 m
G.L.	kg	560	*605	425	*465	320	*355	*290	*290	3.33 m
-0.5 m	kg	*555	*555	*410	*410	*315	*315	*265	*265	3.19 m
-1.0 m	kg	*485	*485	*345	*345			*265	*265	2.94 m
-1.5 m	kg	*380	*380					*260	*260	2.48 m

SK19 CANOPY Arm: 1.25 m Shoe: 230 mm Counterweight: +50 Kg											
	A 📃		2.0 m		2.5 m		3.0 m		At Max. Reach		
В		ł	₫-	ł	₫-	ł	₫-	ł	₫-	Radius	
3.0 m	kg							*265	*265	2.38 m	
2.5 m	kg					*205	*205	*290	*290	2.95 m	
2.0 m	kg					*265	*265	*290	*290	3.28 m	
1.5 m	kg			*280	*280	*290	*290	*280	*280	3.61 m	
1.0 m	kg	*395	*390	*345	*350	*320	*325	250	*280	3.61 m	
0.5 m	kg	*590	*590	*435	*450	*345	*355	240	*265	3.64 m	
G.L.	kg	525	*620	400	*455	320	*355	*255	*260	3.61 m	
-0.5 m	kg	535	*595	390	*430	310	*345	*255	*250	3.54 m	
-1.0 m	kg	*525	*525	*405	*405	*290	*290	*240	*240	3.27 m	
-1.5 m	kg	*460	*460	*320	*320			*235	*235	2.82 m	

capacity or 75% of tipping load. Lift capacities marked with an asterisk (\*) are limited by hydraulic capacity rather than tipping load.

- 5. Operator should be fully acquainted with the Operator's and Maintenance Instructions before operating this machine. Rules for safe operation of equipment should be adhered to at all times.
- 6. Lift capacities apply to only machine as originally manufactured and normally equipped by KOBELCO CONSTRUCTION MACHINERY EUROPE B.V.

### **Standard and Optional Equipment**

-Std O-Ont

Category	Description	SK19
Engine	YANMAR 3TNV76-QBVA (EU Stage V compliant)	•
	Alternator 12 V/40 A	•
	Starter motor 12 V/1.4 kW	•
	Battery 1 x 12 V (45 Ah)	•
	Auto deceleration function and accelerator dial	0
Hydraulic system	Proportional Hand Control (for N&B piping)	•
	Proportional Hand Control (for N&B piping) with HFA (hydraulic flow adjustment)	0
	Proportional Hand Control (for E & N&B piping) with HFA (hydraulic flow adjustment)	0
	Auto kickdown travel motors	•
	Hydraulic oil VG46	•
	Standard spec. biodegradeable hydraulic oil	0
	Panolin biodegradeable hydraulic oil	0
Piping	N&B piping	•
	E & N&B piping	0
	QH piping	0
	Clamshell bucket line	0
	Flat face quick connectors on N&B piping	0
	Flat face quick connectors on N&B piping + extra or clamshell line	0
	Flat face quick connectors on N&B piping + extra + clamshell line	0
Cabin	Suspension seat (Canopy: PVC / Cab: fabric) with high backrest	•
	LCD digital interface	•
	Cab heating system (only for Cab)	•
	Documentation box	•
	Cup holder	•
	Adjustable wrist rests	•
	1 x 12V power supply + 2 x USB 5V charging ports	•
	Radio with USB key (only for Cab)	0
	Rain visor (only for Cab)	0
	Large travel pedals	0
	Greasing pump support bracket (only for Cab)	0
Lights	LED work light: 1 on boom	•
	LED work lights: 2 on Cab top front	0
	LED work light: 1 on Cab top rear	0
	1 pluggable LED flashing beacon	0
Working equipment	Standard boom	•
	Long arm (1.25 m)	•
	Short arm (0.96 m)	0
	Dozer blade (980–1,320 mm) with short lifting arms (615 mm)	•
	Dozer blade (980–1,320 mm) with long lifting arms (891 mm)	0
	OHK hook	0
Counterweight	Standard counterweight	•
	Additional counterweight (+50 kg)	0
Undercarriage	230 mm rubber shoe	•
	Adjustable undercarriage (980–1,320 mm)	•
Safety	ROPS / TOPS / FOPS Level I compliant cab (ISO 12117-2:2008 / ISO 10262:1998)	•
	ROPS / TOPS / FOPS Level I compliant canopy (ISO 12117-2:2008 / ISO 10262:1998)	0
	Front polycarbonate guard (only for Canopy)	0
	Left & right mirrors (only for Cab)	•
	Retractable seatbelt	•
	Safety valve for boom, arm and dozer cylinder	0
	Travel alarm	0
	4 tie down points on track frames	•
	4 additional tie down points on turning frame	<b>_</b>
	Grease pump and tool box	•
Others	Blade, arm and bucket cylinder guards	•
	RAL colour	<b>O</b>

Note: This catalogue may contain attachments and optional equipment that are not available in your area. And it may contain photographs of machines with specifications that differ from those of machines sold in your areas. Please consult your nearest KOBELCO distributor for those items you require. Specialist equipment is needed to use this machine in demolition work. Before using it please contact your KOBELCO dealer. Copyright by **KOBELCO CONSTRUCTION MACHINERY CO., LTD.** No part of this catalogue may be reproduced in any manner without notice.

#### **KOBELCO CONSTRUCTION MACHINERY EUROPE B.V.**

Veluwezoom 15 1327 AE Almere The Netherlands www.kobelco-europe.com Enquiries To:

January 2022 | POD6050